

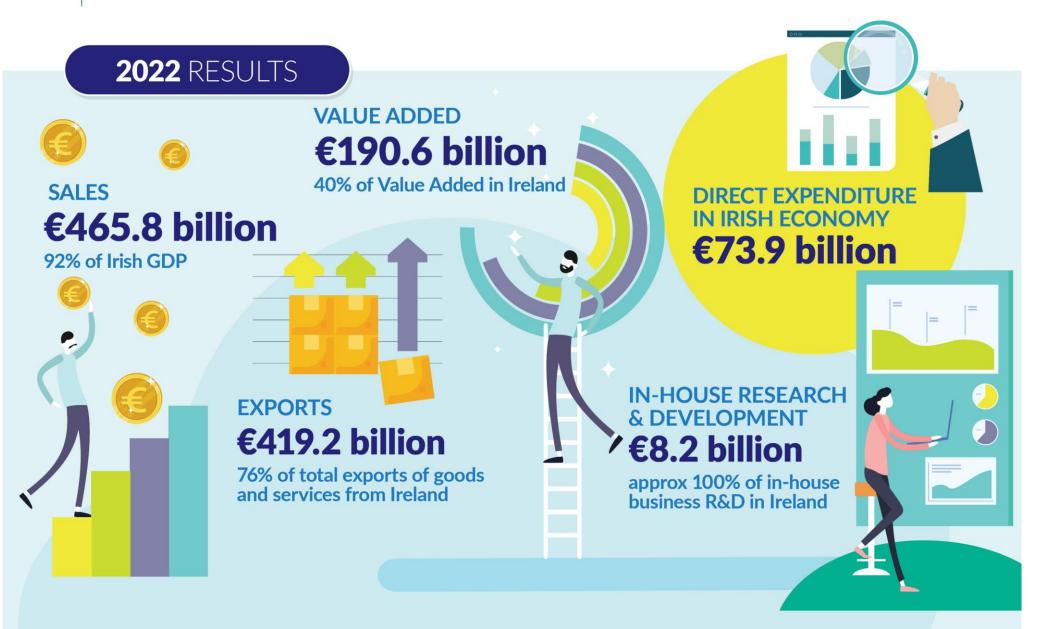
Rialtas na hÉireann Government of Ireland

Annual Business Survey of Economic Impact - 2022

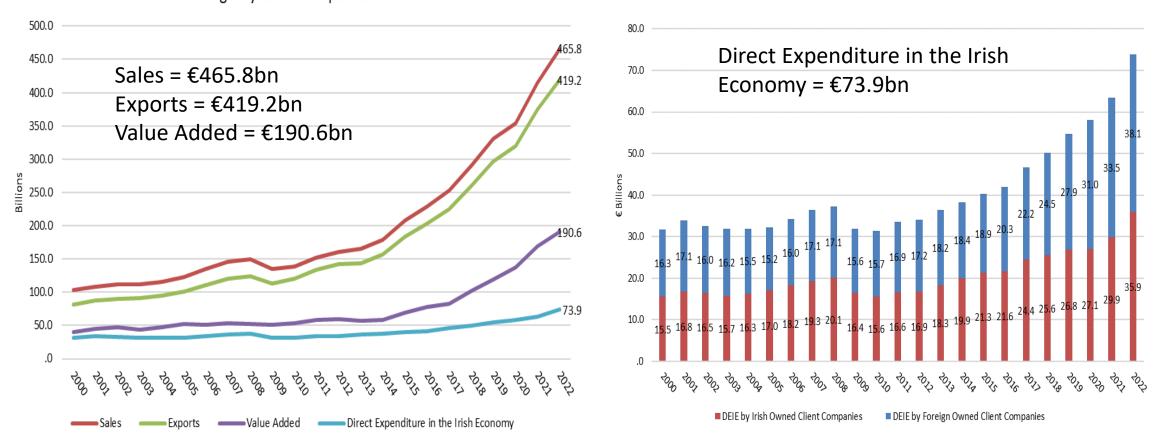
February 2024



Annual Business Survey of Economic Impact

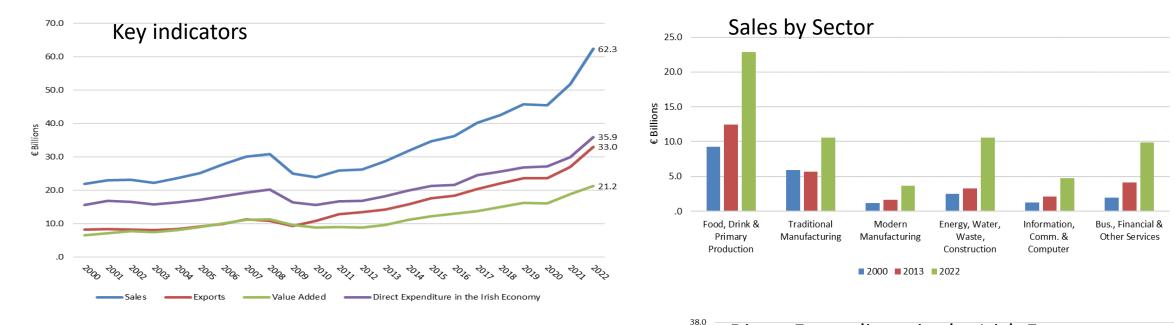


All Client Companies 2022 Performance and Impact



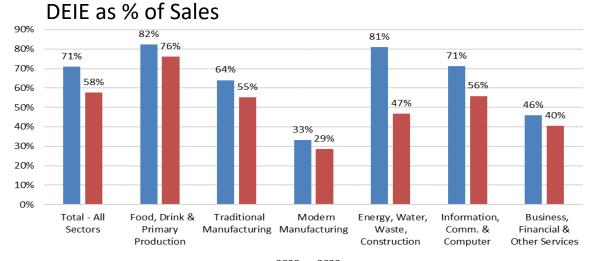
Agency Client Companies

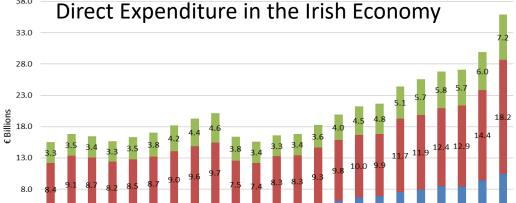
Irish-owned Client Companies 2000-2022 Performance and Impact



3.0

-2.0





2010 Payroll Irish Materials Irish Services

000

2006 2007 1000

2003 2003 2004 2005

200,

2000

2013

2012

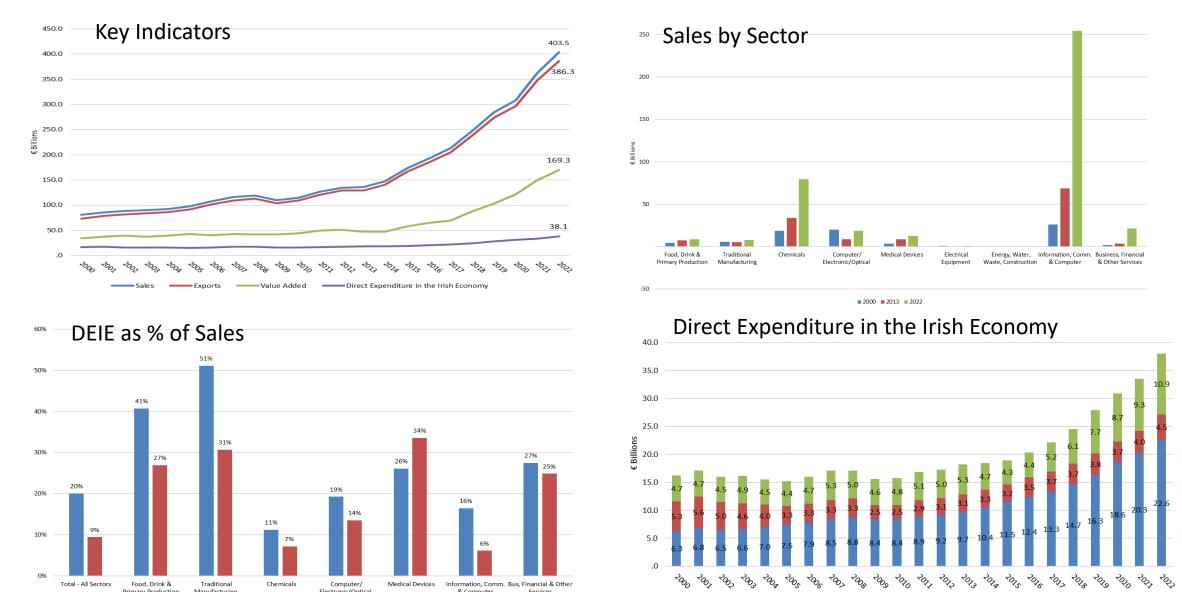
2017

tor, tor, tor, tor, tor, tor, tor

202,

2000 2022

Foreign-owned Client Companies 2000-2022 Performance and Impact



Primary Production

Manufacturing

Electronic/Optical

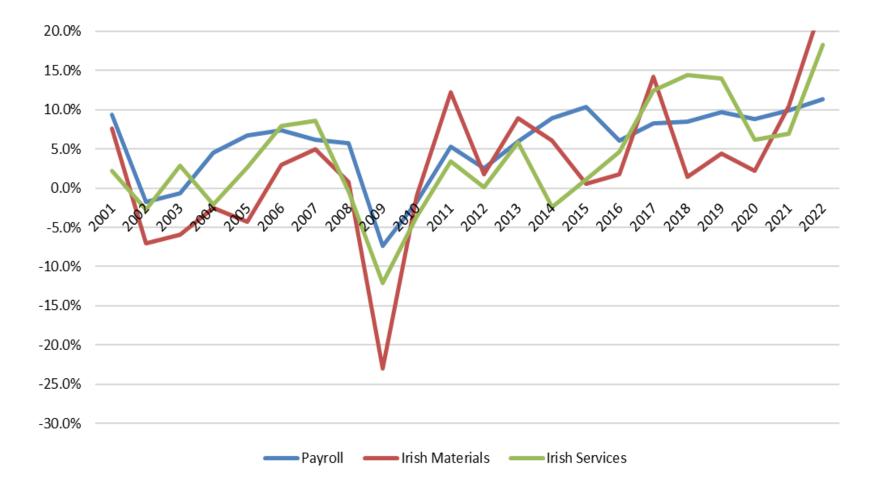
■ 2000 ■ 2022

& Computer

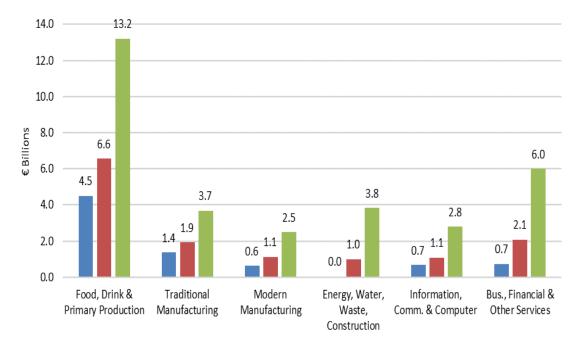
Services

Payroll Irish Materials Irish Services

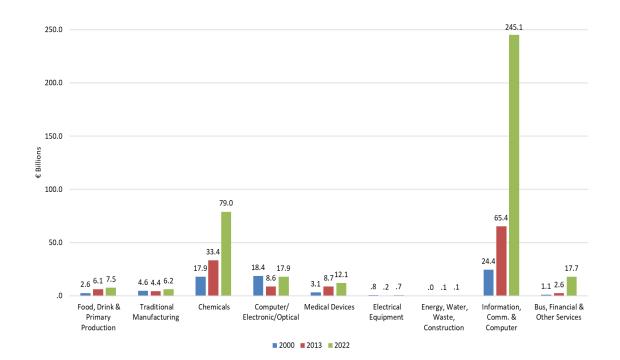
All firms, year-on-year % change, Payroll, Irish Materials and Irish Services, 2000-2022



Exports by Sector Irish Owned Companies



Exports by Sector Foreign Owned Companies



2000 2013 2022

Note the different scales on the graph's vertical axes!

Other key points

- ICT Services now accounts for 63% of foreign-owned sales and Chemicals accounts for 20%. Therefore, together these sectors account for 83% of sales.
- Services have increased from 34% to 68% of sales since 2000 for foreign-owned firms, and from 14% to 23% for Irish-owned firms.
- Export intensity of Irish-owned firms increased from 36% in 2000 to 53% in 2022.
- Irish materials as a share of all materials purchased increased to 35% in 2022, while Irish services as a share of all services purchased continues to decline to 8% in 2022;
- Payroll per person employed increased 4.7% to €75K (€57k for Irish firms, €86K for foreign firms); Average industrial wage is 53k.
- In-house R&D Expenditure is up 31.8% to €8.3 billion in 2022.
- Capex is up from €10.4 billion in 2021 to €15.5 billion in 2022, an increase of 49.0%.
- Expenditure on training is up 10% to reach €191m in 2022 and expenditure per employee is up by 3% to reach €429 in 2022. However, expenditure on training per employee is down 49% in real terms since 2000.

